General information about company								
Scrip code	544205							
NSE Symbol	NA							
MSEI Symbol	NA							
ISIN	INE0PO601011							
Name of the company	National Peroxide Limited (Formerly known as NPL Chemicals Limited)							
Whether company is SME	No							
Class of Security	Equity Shares							
Type of report	Quarterly							
Quarter Ended / Half year ended/Date of Report (For Prelisting / Allotment)	30-06-2024							
Date of allotment / extinguishment (in case Capital Restructuring selected) / Listing Date								
Shareholding pattern filed under	Regulation 31 (1) (b)							
Whether the listed entity is Public Sector Undertaking (PSU)?	No							

	Declaration									
Sr. No.	Particular	Yes/No	Promoter and Promoter Group	Public shareholder	Non Promoter- Non Public					
1	Whether the Listed Entity has issued any partly paid up shares?	No	No	No	No					
2	Whether the Listed Entity has issued any Convertible Securities ?	No	No	No	No					
3	Whether the Listed Entity has issued any Warrants ?	No	No	No	No					
4	Whether the Listed Entity has any shares against which depository receipts are issued?	No	No	No	No					
5	Whether the Listed Entity has any shares in locked-in?	No	No	No	No					
6	Whether any shares held by promoters are pledge or otherwise encumbered?	No	No							
7	Whether company has equity shares with differential voting rights?	No	No	No	No					
8	Whether the listed entity has any significant beneficial owner?	Yes								

Table VI - Statement showing foreign ownership limits								
Particular Approved limits (%) Limits utilized (%)								
As on shareholding date	100	22.41						
As on the end of previous 1st quarter	100	22.41						
As on the end of previous 2nd quarter	100	22.41						
As on the end of previous 3rd quarter	100	22.41						
As on the end of previous 4th quarter 100 0								

	Table I - Summary Statement holding of specified securities										
-	Category of	Nos. Of	No. of fully	No. Of Partly	No. Of shares	Total nos.	Shareholding as a % of total no. of shares	Number o class of se		Rights hel (IX)	d in each
Category (I)	shareholder	shareholders shareholders equity shares equity bares equity bares equity (VII) = (IV)+	(calculated as per SCRR,	No of Vot	ing (XIV	/) Rights	Total as a				
	(11)	(II) (III) held (IV) shares held Paceints (VI) $(V)+(VI)$		1957) (VIII) As a % of (A+B+C2)	Class eg: X	Class eg:y	Total	% of (A+B+C)			
(A)	Promoter & Promoter Group	10	4066659			4066659	70.76	4066659		4066659	70.76
(B)	Public	18353	1680341			1680341	29.24	1680341		1680341	29.24
(C)	Non Promoter- Non Public										
(C1)	Shares underlying DRs										
(C2)	Shares held by Employee Trusts										
	Total	18363	5747000			5747000	100	5747000		5747000	100

	Table I - Summary Statement holding of specified securities												
Category	Category of shareholder			No. Of Shares Underlying Outstanding	Shareholding , as a % assuming full conversion of convertible securities (as a	Number of Locked in shares (XII)		Number of Shares pledged or otherwise encumbered (XIII)		Number of equity shares held in	Sub-categorization of shares		
(I)	(II)	Outstanding convertible securities (X)	Outstanding Warrants (Xi)	securities and No. Of Warrants (Xi) (a)	urities l No. Of rrants (VII)+(X) As a		As a % of total Shares held (b)	No. (a)	As a % of total Shares held (b)	dematerialized form (XIV)	Sub- category (i)	Sub- category (ii)	Sub- category (iii)
(A)	Promoter & Promoter Group				70.76					4066659			
(B)	Public				29.24					1680341	0	0	0
(C)	Non Promoter- Non Public												
(C1)	Shares underlying DRs												
(C2)	Shares held by Employee Trusts												
	Total				100					5747000	0	0	0

	Table II -	Statement s	howing sha	reholdin	g pattern of	the Promo	ter and Promoter	Group				
			No. of fully	No. Of Partly	No. Of shares	Total nos.	Shareholding as a % of total no. of	Number of Voting Rights held in each class of securities (IX)				
Sr.	Category & Name of the Shareholders (I)	Nos. Of shareholders	paid up equity	paid-up equity	underlying Depository	shares held (VII) =	shares (calculated as per SCRR, 1957)	No of Voti	ing (XIV	/) Rights	Rights Total as a % of	
	()	(III)	shares held (IV)	shares held (V)	Receipts (VI)	(IV)+(V)+ (VI)	(VIII) As a % of (A+B+C2)	Class eg: X	Class eg:y	Total	Total Voting rights	
А	Table II - Statement sho	owing sharehold	ling pattern of	the Promot	ter and Promoter	Group	•	•	•			
(1)	Indian											
(a)	Individuals/Hindu undivided Family	1	4600			4600	0.08	4600		4600	0.08	
(d)	Any Other (specify)	5	2817484			2817484	49.03	2817484		2817484	49.03	
Sub-Total (A)(1)		6	2822084			2822084	49.11	2822084		2822084	49.11	
(2)	Foreign	-	-	-	-			-		-		
(a)	Individuals (NonResident Individuals/ Foreign Individuals)	2	21575			21575	0.38	21575		21575	0.38	
(e)	Any Other (specify)	2	1223000			1223000	21.28	1223000		1223000	21.28	
Sub-Total (A)(2)		4	1244575			1244575	21.66	1244575		1244575	21.66	
Total Shareholding of Promoter and Promoter Group (A)=(A)(1)+(A) (2)		10	4066659			4066659	70.76	4066659		4066659	70.76	
В	Table III - Statement sh	owing sharehol	ding pattern o	f the Public	shareholder				•			
(1)	Institutions (Domestic)											
(d)	Banks	1	450			450	0.01	450		450	0.01	
(i)	NBFCs registered with RBI	1	232			232	0	232		232	0	
(j)	Other Financial Institutions	1	125			125	0	125		125	0	
Sub-Total (B)(1)		3	807			807	0.01	807		807	0.01	
(2)	Institutions (Foreign)											
(d)	Foreign Portfolio Investors Category I	1	4074			4074	0.07	4074		4074	0.07	
Sub-Total (B)(2)		1	4074			4074	0.07	4074		4074	0.07	
(3)	Central Government / S	State Governme	nt(s)									
(4)	Non-institutions											
(f)	Investor Education and Protection Fund (IEPF)	1	27413			27413	0.48	27413		27413	0.48	

(g)	Resident Individuals holding nominal share capital up to Rs. 2 lakhs	17242	1367023			1367023	23.79	1367023	1367023	23.79
(h)	Resident Individuals holding nominal share capital in excess of Rs. 2 lakhs	1	47100			47100	0.82	47100	47100	0.82
(i)	Non Resident Indians (NRIs)	297	39329			39329	0.68	39329	39329	0.68
(l)	Bodies Corporate	122	66639			66639	1.16	66639	66639	1.16
(m)	Any Other (specify)	686	127956			127956	2.23	127956	127956	2.23
Sub-Total (B)(4)		18349	1675460			1675460	29.15	1675460	1675460	29.15
Total Public Shareholding (B)=(B)(1)+(B) (2)+(B)(3)+(B) (4)		18353	1680341			1680341	29.24	1680341	1680341	29.24
С	Table IV - Statement sh	owing sharehol	ding pattern of	f the Non P	romoter- Non Pu	blic sharehol	der			•
Total (A+B+C2)		18363	5747000			5747000	100	5747000	5747000	100
Total (A+B+C)		18363	5747000			5747000	100	5747000	5747000	100

	Ta	ble II - State	ment showing	shareholding pa	ttern	of the F	Prom	oter and	Promoter Gro	up		
Sr.	Shares Underlying	No. of Shares Underlying Outstanding	No. Of Shares Underlying Outstanding convertible securities and	Shareholding , as a % assuming full conversion of convertible securities (as a percentage of	Loc	Number of Locked in shares (XII)		iber of es ged or rwise imbered I)	Number of equity shares held in	Sub-cates	gorization of	of shares
	convertible securities (X)	Warrants (Xi)	No. Of Warrants (Xi) (a)	diluted share capital) (XI)= (VII)+(X) As a % of (A+B+C2)	No. (a)	As a % of total Shares held (b)	No. (a)	As a % of total Shares held (b)	dematerialized form (XIV)	Sub- category (i)	Sub- category (ii)	Sub- category (iii)
А	Table II - State	ment showing s	shareholding patt	ern of the Promoter	and P	romoter (Group				-	
(1)	Indian											
(a)				0.08					4600			
(d)				49.03					2817484			
Sub-Total (A) (1)				49.11					2822084			
(2)	Foreign											
(a)				0.38					21575			
(e)				21.28					1223000			
Sub-Total (A) (2)				21.66					1244575			
Total Shareholding of Promoter and Promoter Group (A)=(A) (1)+(A)(2)				70.76					4066659			
В	Table III - State	ement showing	shareholding pat	tern of the Public sh	areho	lder						
(1)	Institutions (De	omestic)										
(d)				0.01					450	0	0	0
(i)				0					232	0	0	0
(j)				0					125	0	0	0
Sub-Total (B) (1)				0.01					807	0	0	0
(2)	Institutions (Foreign)											
(d)				0.07					4074	0	0	0
Sub-Total (B) (2)				0.07					4074	0	0	0
(3)	Central Govern	Central Government / State Government(s)										
(4)	Non-institution	15										

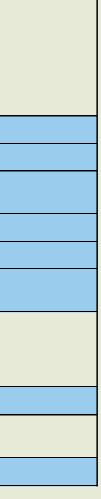
(f)				0.48					27413	0	0
(g)				23.79					1367023	0	0
(h)				0.82					47100	0	0
(i)				0.68					39329	0	0
(1)				1.16					66639	0	0
(m)				2.23					127956	0	0
Sub-Total (B) (4)				29.15					1675460	0	0
Total Public Shareholding (B)=(B)(1)+ (B)(2)+(B)(3)+ (B)(4)				29.24					1680341	0	0
С	Table IV - State	ement showing	shareholding pat	tern of the Non Pror	noter-	Non Pub	lic sh	areholder			_
Total (A+B+C2)				100					5747000		
Total (A+B+C)				100					5747000		

0
0
0
0
0
0
0
0

	Individuals/Hindu undivided Family								
Searial No.	1								
Name of the Shareholders (I)	NESS NUSLI WADIA	Click here to go back							
PAN (II)	AAAPW0814G	Total							
No. of fully paid up equity shares held (IV)	4600	4600							
No. Of Partly paid- up equity shares held (V)									
No. Of shares underlying Depository Receipts (VI)									
Total nos. shares held (VII) = (IV)+ (V)+ (VI)	4600	4600							
Shareholding as a % of total no. of shares (calculated as per SCRR, 1957) (VIII) As a % of (A+B+C2)	0.08	0.08							
Number of Voting	Rights held in each class of securities (IX)	·							
Class eg:X	4600	4600							
Class eg:y									
Total	4600	4600							
Total as a % of Total Voting rights	0.08	0.08							
No. Of Shares Underlying Outstanding convertible securities (X)									
No. of Shares Underlying Outstanding Warrants (Xi)									
No. Of Shares Underlying Outstanding convertible securities and No. Of Warrants (Xi) (a)									
Shareholding , as a % assuming full conversion of	0.08	0.08							




convertible securities (as a percentage of diluted share capital) (XI)= (VII)+(Xi)(a) As a % of (A+B+C2)		
Number of Locked	in shares (XII)	
No. (a)		
As a % of total Shares held (b)		
Number of Shares	pledged or otherwise encumbered (XIII)	
No. (a)		
As a % of total Shares held (b)		
Number of equity shares held in dematerialized form (XIV)	4600	4600
Reason for not prov	viding PAN	
Reason for not providing PAN		
Shareholder type	Promoter	



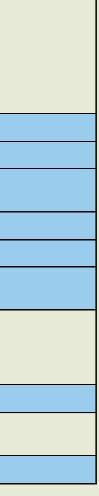
	Any Other (specify)											
Searial No.	1	2	3	4	5							
Category Bodies Corporate		Bodies Corporate	Bodies Corporate	Bodies Corporate	Bodies Corporate	Click here to go back						
Name of the Shareholders (I)VARNILAM INVESTMENTS & TRADING COMPANY 		The Bombay Dyeing and Manufacturing Company Limited	The Bombay Burmah Trading Corporation Limited	MACROFIL INVESTMENTS LIMITED	Nowrosjee Wadia and Sons Limited							
PAN (II)	AAACV1963E	АААСТ2328К	AAACT4309C	AAACM9372Q	AAACN1836A	Total						
No. of the Shareholders (I)	1	1	1	1	1	5						
No. of fully paid up equity shares held (IV)	16750	61000	224000	746609	1769125	2817484						
No. Of Partly paid- up equity shares held (V)												
No. Of shares underlying Depository Receipts (VI)												
Total nos. shares held (VII) = (IV)+ (V)+ (VI) 16750		61000	224000 746609		1769125	2817484						
Shareholding as a % of total no. of shares (calculated as per SCRR, 1957) (VIII) As a % of (A+B+C2)		1.06	3.9	12.99	30.78	49.03						
Number of Voting	Rights held in each class of secu	arities (IX)	•	•	•	•						
Class eg: X	16750	61000	224000	746609	1769125	2817484						
Class eg:y												
Total	16750	61000	224000	746609	1769125	2817484						
Total as a % of Total Voting rights	0.29	1.06	3.9	12.99	30.78	49.03						
No. Of Shares Underlying Outstanding convertible securities (X)												
No. of Shares Underlying Outstanding Warrants (Xi)												
No. Of Shares Underlying												

Outstanding convertible securities and No. Of Warrants (Xi) (a)						
Shareholding , as a % assuming full conversion of convertible securities (as a percentage of diluted share capital) (XI)= (VII)+(X) As a % of (A+B+C2)	0.29	1.06	3.9	12.99	30.78	49.03
Number of Locked	l in shares (XII)	•	•	•	•	
No. (a)						
As a % of total Shares held (b)						
Number of Shares	pledged or otherwise encumber	ed (XIII)		-		
No. (a)						
As a % of total Shares held (b)						
Number of equity shares held in dematerialized form (XIV)	16750	61000	224000	746609	1769125	2817484
Reason for not pro	viding PAN					
Reason for not providing PAN						
Shareholder type	Promoter Group	Promoter Group	Promoter Group	Promoter Group	Promoter Group	


	Individuals (NonRe	esident Individuals/ Foreign Individuals)	
Searial No.	1	2	
Name of the Shareholders (I)	DINA NEVILLE WADIA	NUSLI NEVILLE WADIA	Click here to go back
PAN (II)	AAAPW4405F	AAAPW0990M	Total
No. of fully paid up equity shares held (IV)	5250	16325	21575
No. Of Partly paid- up equity shares held (V)			
No. Of shares underlying Depository Receipts (VI)			
Total nos. shares held (VII) = (IV)+ (V)+ (VI)	5250	16325	21575
Shareholding as a % of total no. of shares (calculated as per SCRR, 1957) (VIII) As a % of (A+B+C2)	0.09	0.28	0.38
Number of Voting	Rights held in each class of securities (IX)		
Class eg: X	5250	16325	21575
Class eg:y			
Total	5250	16325	21575
Total as a % of Total Voting rights	0.09	0.28	0.38
No. Of Shares Underlying Outstanding convertible securities (X)			
No. of Shares Underlying Outstanding Warrants (Xi)			
No. Of Shares Underlying Outstanding convertible securities and No. Of Warrants (Xi) (a)			
Shareholding , as a % assuming full conversion of	0.09	0.28	0.38



convertible securities (as a percentage of diluted share capital) (XI)= (VII)+(X) As a % of (A+B+C2)			
Number of Locked	in shares (XII)		
No. (a)			
As a % of total Shares held (b)			
Number of Shares	pledged or otherwise encumbered (XIII)		
No. (a)			
As a % of total Shares held (b)			
Number of equity shares held in dematerialized form (XIV)	5250	16325	21575
Reason for not prov	viding PAN		
Reason for not providing PAN			
Shareholder type	Promoter Group	Promoter	




	Any Other ((specify)	
Searial No.	1	2	
Category	Overseas Corporate Bodies	Overseas Corporate Bodies	
Name of the Shareholders (I)	BEN NEVIS INVESTMENTS MAURITIUS LIMITED	BAYMANCO INVESTMENTS LIMITED	Click here to
PAN (II)	AAACB5567G	AAGCB8815P	Total
No. of the Shareholders (I)	1	1	2
No. of fully paid up equity shares held (IV)	51500	1171500	1223000
No. Of Partly paid- up equity shares held (V)			
No. Of shares underlying Depository Receipts (VI)			
Total nos. shares held (VII) = (IV)+ (V)+ (VI)	51500	1171500	1223000
Shareholding as a % of total no. of shares (calculated as per SCRR, 1957) (VIII) As a % of (A+B+C2)	0.9	20.38	21.28
Number of Voting	Rights held in each class of securities (IX)		
Class eg: X	51500	1171500	1223000
Class eg:y			
Total	51500	1171500	1223000
Total as a % of Total Voting rights	0.9	20.38	21.28
No. Of Shares Underlying Outstanding convertible securities (X)			
No. of Shares Underlying Outstanding Warrants (Xi)			
No. Of Shares Underlying Outstanding convertible securities and No.			



Of Warrants (Xi) (a)										
Shareholding , as a % assuming full conversion of convertible securities (as a percentage of diluted share capital) (XI)= (VII)+(X) As a % of (A+B+C2)	0.9	20.38	21.28							
Number of Locked	in shares (XII)									
No. (a)										
As a % of total Shares held (b)			0							
Number of Shares	pledged or otherwise encumbered (XIII)									
No. (a)										
As a % of total Shares held (b)			0							
Number of equity shares held in dematerialized form (XIV)	51500	1171500	1223000							
Reason for not prov	Reason for not providing PAN									
Reason for not providing PAN										
Shareholder type	Promoter Group	Promoter Group								

	_		Any	Other (specify)	
Searial No.	1	2	3	4	
Category	Clearing Members	LLP	HUF	Unclaimed or Suspense or Escrow Account	
Category / More than 1 percentage	Category	Category	Category	Category	
Name of the Shareholders (I)					Click here to go
PAN (II)					Total
No. of the Shareholders (I)	6	10	667	1	684
No. of fully paid up equity shares held (IV)	188	2914	78077	46777	127956
No. Of Partly paid- up equity shares held (V)					
No. Of shares underlying Depository Receipts (VI)					
Total nos. shares held (VII) = (IV)+ (V)+ (VI)	188	2914	78077	46777	127956
Shareholding as a % of total no. of shares (calculated as per SCRR, 1957) (VIII) As a % of (A+B+C2)	0	0.05	1.36	0.81	2.22
Number of Voting	Rights held in each class of	securities (IX))	•	1
Class eg: X	188	2914	78077	46777	127956
Class eg:y					
Total	188	2914	78077	46777	127956
Total as a % of Total Voting rights	0	0.05	1.36	0.81	2.22
No. Of Shares Underlying Outstanding convertible securities (X)					
No. of Shares Underlying Outstanding Warrants (Xi)					
No. Of Shares Underlying Outstanding convertible					



securities and No. Of Warrants (Xi) (a)							
Shareholding , as a % assuming full conversion of convertible securities (as a percentage of diluted share capital) (XI)= (VII)+(X) As a % of (A+B+C2)	0	0.05	1.36	0.81	2.22		
Number of Locked	in shares (XII)	-	-				
No. (a)							
As a % of total Shares held (b)							
Number of equity shares held in dematerialized form (XIV)	188	2914	78077	46777	127956		
Reason for not prov	viding PAN						
Reason for not providing PAN							
Sub-categorization	Sub-categorization of shares						
Shareholding (No.	of shares) under						
Sub-category (i)	0	0	0	0	0		
Sub-category (ii)	0	0	0	0	0		
Sub-category (iii)	0	0	0	0	0		

	significant beneficial owners																
Sr. No.		Details of the SBO									Details of holding/ exercise of right of the SBO in the reporting company, whether direct or indirect*:				Date of		
				Desenart		Nationality			Passport		Nationality	Whethe	er by virt	ue of:			creation / acquisition
		Name	PAN	Passport No. in case of a foreign national	Nationality	(Applicable	Name	PAN	No. in case of a foreign national	Nationality	(Applicable	Shares	Voting rights	Rights on distributable dividend or any other distribution	Exercise of control	Exercise of significant influence	of significant beneficial interest
1		Nicholas Ford Director - First Island Trustees (Guernsey) Limited		627257260	United Kingdom		Nowrosjee Wadia and Sons Limited	AAACN1836A		India		19			No	No	27-03-2017
											Total:	19	0	0			